

FOR THE PARENTS

The Parents are requested to follow the prescribed Prep curriculum and help the child with practice work at home regularly.

Following activities can be adopted at home to facilitate the child in easy learning : -

- ⊕ Story telling
- Picture book reading
- General awareness conversations
- ⊕ Rhyme recitation
- Educational games
- ⊕ Art / craft related activities





Dear Parents

Education should be fun and not forced. Any activity done in the spirit of fun is not work at all. Here at SIPS we lay emphasis on play way methodology through various activities like playing games, music and creative activities. This helps to enhance the various aspects of development like physical, psychological, intellectual, motor skills and so on. Play way method is not strictly structured and documented but is flexible to match with the interest and aptitude of the children. It is spontaneous and allows complete freedom of expression. Assessment of overall skills and aptitude of the child is done by teachers through daily interactions and is communicated to the parents from time to time.

No work will be given as homework, ensure regular practice of the work/concept taught in the class. There will be no formal exams.

LANGUAGE (ENGLISH)

- To enhance the vocabulary of the children.
- To help the children to understand simple spoken English.
- To enable children to speak in English.
- To imbibe correct pronunciation.
- To encourage the child to write the letters with proper formation.

LANGUAGE (HINDI)

- हिंदी भाषा का शुद्ध उच्चारण
- बच्चो के शब्द भण्डार में वृद्धि करना
- सभी स्वरों व्यंजनों का ज्ञान करवाना
- भाषा के प्रति रुचि जागृत करना
- सभी वर्ण लिखने के लिए प्रोत्साहित करना

MATHEMATICS

- To count objects.
- Recognition of numbers.
- To enable children to write numbers with correct formation.
- To enable children to use arithmetic in daily life.


<u>E.V.S.</u>

- To make children aware and sensitive towards their surroundings.
- To help the children to become better individuals by inculcating good manners/habits in them.

PARENT'S INVOLVEMENT Dear Parents


Kindly encourage your ward to:


- Recite rhymes with actions and voice modulation.
- Speak small sentences in English.





Hindi script





APRIL-MAY

English Written:

ENGLISH

- Revision of capital letters (A-Z)
- Revision of Phonic Sounds (A-Z)
- Revision of small letters (a-z)

Introduction of vowel 'a' will be done e.g. – cap, hat etc.

• Reading of 'a' sound words from the book like rat, hat, pan, van, ban, bag, tag.

Sing Along:

- Thank you God
- Shapes
- Number Rhyme
- Just Me

<u>Hindi:</u>

<u>Oral:</u>

- स्वर अ अ: की पुनरावृति
- र्वग क, ख, ग, की पहचान

Written:

- स्वर अ अ: की पुनरावृति
- वर्गम क, ख, ग, की पहचान व् लेखन
- देखो और लिखो

<u>कविताएँ</u>

- बंदर वाले, आओ जी
- विनय
- अपना घर
- चिड़िया

Numerical Concepts

<u>Oral:</u>

- a) Revision of counting (1- 50)
- b) Revision of Backward Counting (20 to 1)

Written:

- Backward Counting (20 to 1) •
- Introduction of concepts before, after and in between (up to 20) •
- Writing of numbers in sequence 1-50 (counting) under Tens and Ones with emphasis on • proper formations in the notebook
- Related pages to the syllabus will be covered. •

EVS

Topics:

- All about •
- Me.
- My Feelings
- **Body Parts** •
- Sense Organs

WORD WEB

- 1. Grandfather
- 2. Grandmother
- 3. Uncle
- 4. Aunt
- 5. Sense Organs
- 6. Touch
- 7. Feel
- 8. Bitter
- 9. Sweet
- **10. Sour**

• Children will be taught 5 lines on Myself (ALL ABOUT ME).
a) My name is
b) I am a boy/girl
c) I amyears old.
d) I study in Prep
e) I study in Shah International School.
Following questions will be taken up.
a) What is your name?
My name is
· · · · · · · · · · · · · · · · · · ·
b) How old are you?
I amyears old.
- uni) our o oru
c) Are you a girl/boy?
I am a
1 uni u
d) What is your Father's Name?
My Father's Name is
My radici s Maille 15
e) What is your Mother's Name?
My mother's name is

f) What is the name of your Class Teacher? The name of my Class Teacher is _____

g) What is name of your Principal name? The name of my Principal is Ms. Sajilekha Pillai.

h) What is your favourite food? My favourite food is ______.

My Body Parts

a) How many nose do you have? I have ______nose.

b) How many eyes do you have? I have ______eyes.

c) How many ears do you have? I have _____ears.

d) How many fingers do you have? I have ______fingers.

e) How many hands do you have? I have _____hands.

Our sense Organs

a) Name five sense organs?

b) Which sense helps us to see the world?

c) Which sensory organ helps us to taste?

d) Which sensory organ helps is to feel something?

e) Which sensory organ helps us to hear?

Myself

a) What is your name?

b) When is your Birthday?

c) Which is your favourite game?

d) What is your father's/mother's mobile number?

My Family

a) Who all are there in your family?

b) Do you have any brother or a sister?

c) Do you have any pet?

d) Whom do you like the most in the family?

COMPUTERS

a) Playing different games on the computer which develop hand and eye coordination.b) Visual learning through educational CD's.c) Moral stories and Rhymes.

Enhancing Creativity

• Free hand drawing: Myself, My sense organs

- Paper Folding: Cap,
- Mother's Day Activity

Celebrations of the Month

Baisakhi (12.04.2024) World Heritage Day (18.04.24) Earth Day (22.04.24)

Intra class activity.

Free hand drawing (03.05.2024)
(Children will draw any object or a scene.)